Akhil Bharatiya Maratha Shikshan Parishad's
SHRI SHAHU MANDIR

MAHAVIDYALAYA, PUNE NAAC Re- accredited 'A' Grade - (3rd Cycle) Affiliated to Savitribai Phule Pune University Identification No. PU/PN/AS/014 (1960)

# STUDENT SATISFACTION REPORT 2020-21

### **PREPARED BY**

Dr. Ganesh Madhe Member of Student Satisfaction Comittee Institution has designed questionnaire for Student Satisfaction Survey (SSS) as per the guideline given by NAAC to assess the institutional performance. **The questionnaire is as follows:** 

Q. No.	Question		
1	How much of the syllabus was covered in the class?		
2	How well did the teachers prepare for the classes?		
3	How well were the teachers able to communicate?		
4	The teacher's approach to teaching can best be described as		
5	Fairness of the internal evaluation process by the teachers.		
6	Was your performance in assignments discussed with you?		
7	The institute takes active interest in promoting internship, student exchange, field visit opportunities for students.		
8	The teaching and mentoring process in your institution facilitates you in cognitive, social and emotional growth.		
9	The institution provides multiple opportunities to learn and grow.		
10	Teachers inform you about your expected competencies, course outcomes and programme outcomes.		
11	Your mentor does a necessary follow-up with an assigned task to you.		
12	The teachers illustrate the concepts through examples and applications.		
13	The teachers identify your strengths and encourage you with providing right level of challenges.		
14	Teachers are able to identify your weaknesses and help you to overcome them.		
15	The institution makes effort to engage students in the monitoring, review and continuous quality improvement of the teaching learning process.		
16	The institute/ teachers use student-centric methods, such as experiential learning, participative learning and problem-solving methodologies for enhancing learning experiences.		
17	Teachers encourage you to participate in extracurricular activities.		
18	Efforts are made by the institute/ teachers to inculcate soft skills, life skills and employability skills to make you ready for the world of work.		
19	What percentage of teachers use ICT tools such as LCD projector, Multimedia, etc. while teaching?		
20	The overall quality of teaching-learning process in your institute is very good.		
21	Give three observation / suggestions to improve the overall teaching – learning experience in your institution.		

The weblink of the questionnaire is provided on the college website for SSS: <a href="https://forms.gle/L9J9L1QYVsBkK1rLA">https://forms.gle/L9J9L1QYVsBkK1rLA</a>

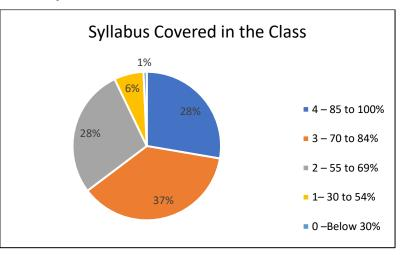
#### Weblink of the report of Student Satisfaction survey 2010-21: https://www.shahucollegepune.org/student-satisfaction-survey/

#### The Student Satisfaction Survey (SSS) is summarized as below:

The student Satisfaction survey focuses on the overall learning experience of the students. The SSS was conducted as per the standard questionnaire provided by the NAAC guideline. The brief observations about the survey are as follows:

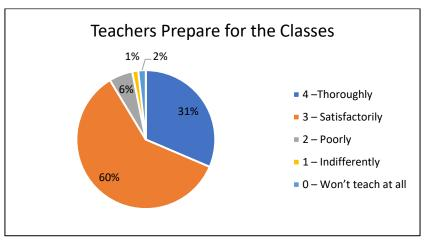
- The total 856 responses obtained form the students of UG and PG level programs.
- 58% male and 42% female students participated in this survey.
- The students from F.Y.B.A/ B.COM/B.B.A/ B.B.A (CA), S.Y.B.A/B.COM/B.B.A/B.B.A (CA), T.Y.B.A/B.COM/ B.B.A/ B.B.A (CA), M.A and M.COM involved in the survey.
- Average Students Satisfaction Index is: 84.39%

### Q.1- How much of the syllabus was covered in the class?

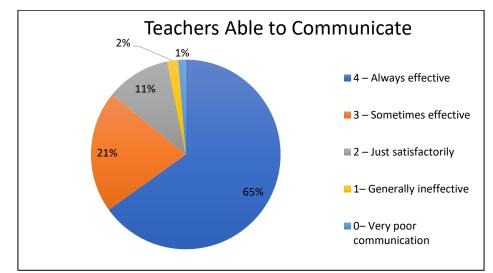


**Interpretation:** 64.72 % students from the total students participated in the survey were satisfied with the 70% syllabus covered.

### Q.2- How well did the teachers prepare for the classes?



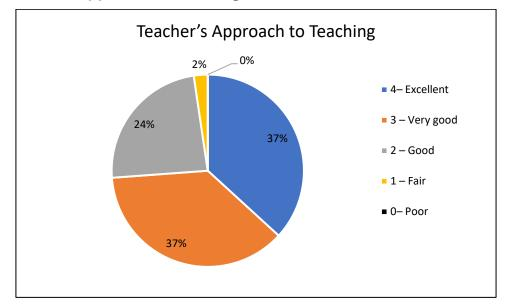
Interpretation: 91% students satisfied with the teachers prepare for the classes.



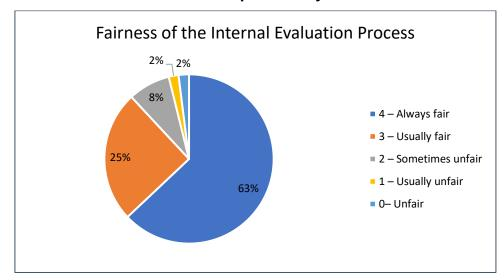


Interpretation: 86% students satisfied with effective teacher communication.

### Q.4 -The teacher's approach to teaching can best be described as.....

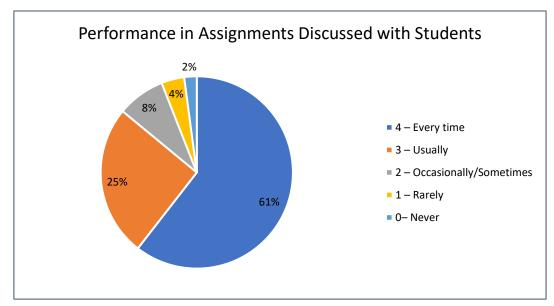


Interpretation: 98% students satisfied with the teacher's approach to teaching.



### Q.5 - Fairness of the internal evaluation process by the teachers.

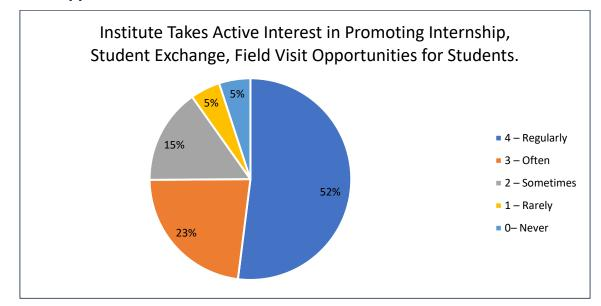
**Interpretation:** 88% students satisfied with the fairness of the internal evaluation process by teachers.



### Q.6 - Was your performance in assignments discussed with you?

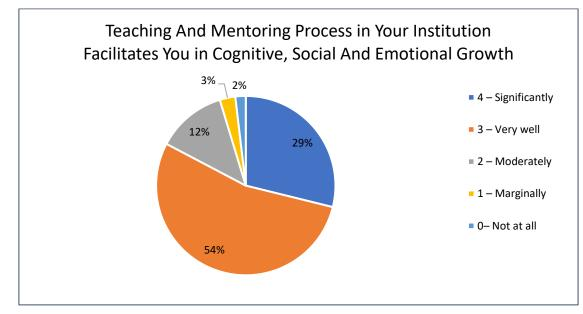
**Interpretation:** 86% students satisfied with the Performance in Assignments Discussed with Students.

Q.7 - The institute takes active interest in promoting internship, student exchange, field visit opportunities for students.

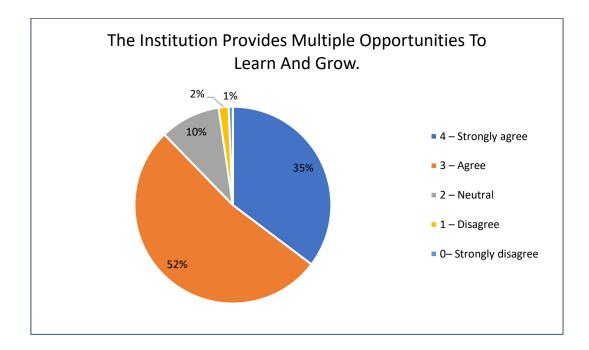


**Interpretation:** 75% students satisfied with the Institute Takes Active Interest in Promoting Internship, Student Exchange, Field Visit Opportunities for Students.

### Q.8 - The teaching and mentoring process in your institution facilitates you in cognitive, social and emotional growth.



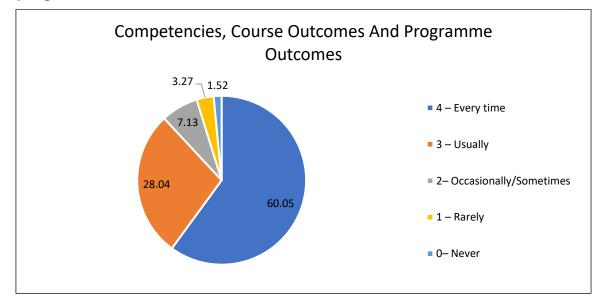
**Interpretation:** 83% students satisfied with the Institute Takes Active Interest in Promoting Internship, Student Exchange, Field Visit Opportunities for Students.



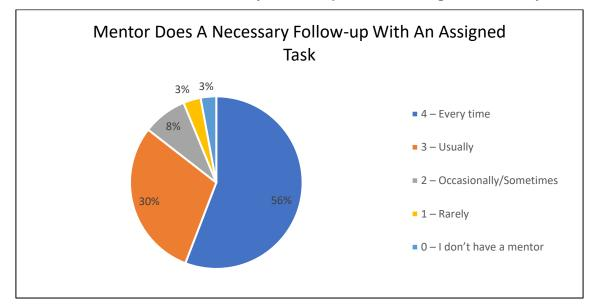
Q.9 – The institution provides multiple opportunities to learn and grow.

**Interpretation:** 87% students satisfied with the Institute Takes Active Interest in Promoting Internship, Student Exchange, Field Visit Opportunities for Students.

Q.10 – Teachers inform you about your expected competencies, course outcomes and programme outcomes.



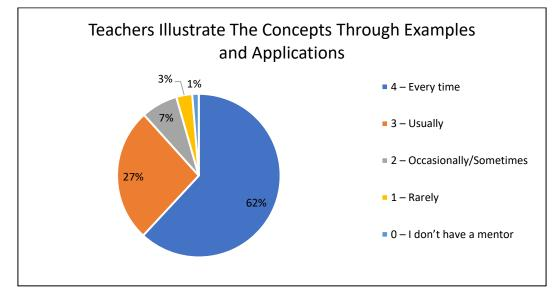
**Interpretation:** 88.09% students satisfied with the Competencies, Course Outcomes and Programme Outcomes.





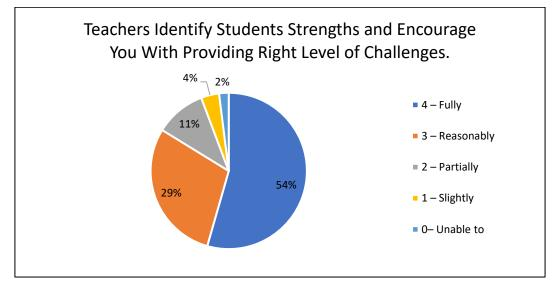
**Interpretation:** 86% students satisfied with mentor necessary follow-up with an assigned to task.

### Q.12 – The teachers illustrate the concepts through examples and applications.



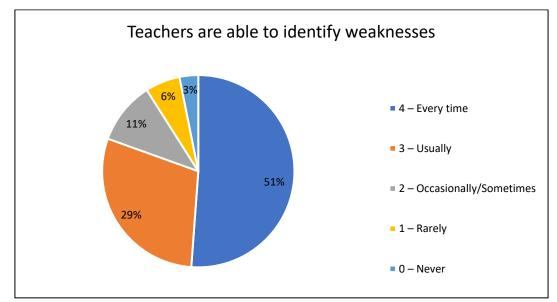
**Interpretation:** 86% students satisfied with mentor necessary follow-up with an assigned to task.

Q.13 – The teachers identify your strengths and encourage you with providing right level of challenges.



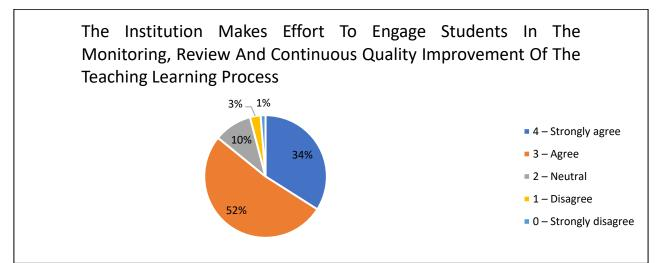
**Interpretation:** 83% students satisfied with Teachers Identify Students Strengths and Encourage You with Providing Right Level of Challenges.

## Q.14 – Teachers are able to identify your weaknesses and help you to overcome them.



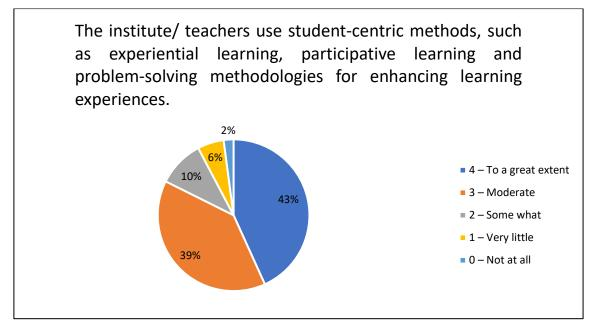
**Interpretation:** 80% students satisfied with Teachers are able to identify Student weaknesses and help you to overcome them.

Q.15 – The institution makes effort to engage students in the monitoring, review and continuous quality improvement of the teaching learning process.

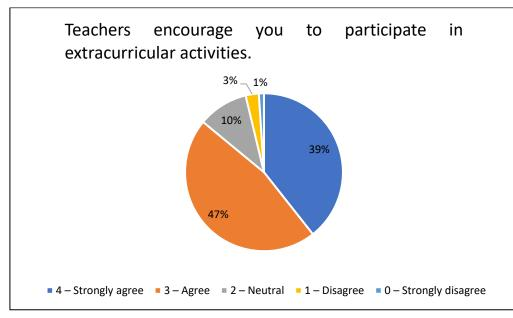


**Interpretation:** 86% students satisfied with the institution makes effort to engage students in the monitoring, review and continuous quality improvement of the teaching learning process.

Q.16 – The institute/ teachers use student-centric methods, such as experiential learning, participative learning and problem-solving methodologies for enhancing learning experiences.



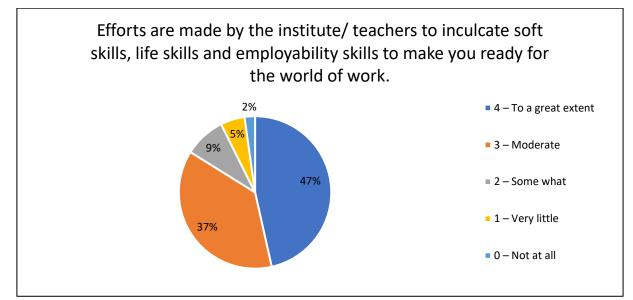
**Interpretation:** 82% students satisfied with the institute/ teachers use student-centric methods, such as experiential learning, participative learning and problem-solving methodologies for enhancing learning experiences.



### Q.17 – Teachers encourage you to participate in extracurricular activities.

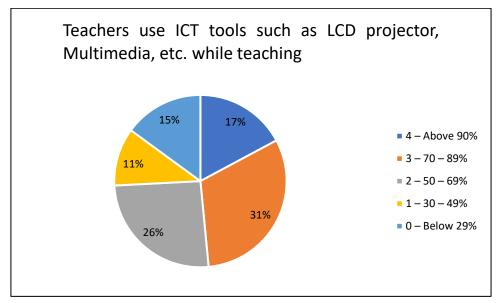
**Interpretation:** 86% students satisfied with the Teachers encourage you to participate in extracurricular activities.

# Q.18 – Efforts are made by the institute/ teachers to inculcate soft skills, life skills and employability skills to make you ready for the world of work.



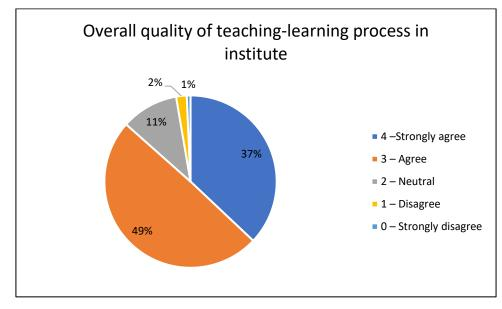
**Interpretation:** 86% students satisfied with the Efforts are made by the institute/ teachers to inculcate soft skills, life skills and employability skills to make you ready for the world of work.

Q.19 – What percentage of teachers use ICT tools such as LCD projector, Multimedia, etc. while teaching?



**Interpretation:** 80% students satisfied with the teachers use ICT tools such as LCD projector, Multimedia, etc. while teaching.

### Q. 20 – The overall quality of teaching-learning process in your institute is very good.



**Interpretation:** 86% students satisfied and agree The overall quality of teaching-learning process in your institute is very good.

Q. 21 – Give five observation / suggestions to improve the overall teaching – learning experience in your institution.

### Action Taken Report On Student Satisfaction Survey 2020-2021

Following actions have been taken as per the suggestion received from students through SSS. The **ATR** is made available on intuitional website separately at: https://www.shahucollegepune.org/wp-content/uploads/2022/03/ATR\_2020-21.pdf

Sr. No.	Suggestion Made by Students	Action Taken
1	Please Organize Placement Campus Program, Give Internship by College, Teach Soft Skill for Job.	As per Savitribai Phule Pune University norm from 2019 onwards the internship program is must for TYBCOM students. So, college has already adopted internship program for that purpose placement and internship committee is formed which is active and involving all the students in placement and internship.
2	Use better graphics and visual media to engage students well	In this respect college has already adopted Virtual Classroom studio and E- Content Development Infrastructure
3	Arrange Extracurricular Activities	Savitribai Phule Pune University has introduced credit system as education system where extra credits are allocated to various curricular, co- curricular and extra-curricular activities. So, college has introduced various curricular, co- curricular and extra-curricular activities which is the part of examination. By joining it student can get extra credits and now it is part of examination.
4	Kindly provide elective course based on the Willingness even though less strength.	We have arranged elective courses according to the UGC and Savitribai Phule Pune University norms. Here the elective

### A.B.M.S.Parishad's Shri Shahu Mandir Mahavidyalaya, Parvti, Pune -09

		courses are given according to the marks of the students.
5	Regular field, Study visits.	College arranges field and study visits every year for the benefit of the students to increase the practical domain and now recently it has become the part of examination.

Dr. Pravin Jadhav Co-Ordinator Internal Quality Assurance Cell

M-a

Prof. Dr. Vilas Patil Chairman Internal Quality Assurance Cell

